



1/8" = 1'-0"

WEST BLDG (425) - FACADE DETAIL F - WEST PLAZA





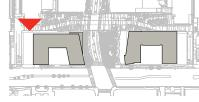
WEST BLDG (425) - FACADE DETAIL G - WEST PLAZA

1/8'' = 1'-0''





1/8" = 1'-0"



WEST BLDG (425) - FACADE DETAIL H - WEST PLAZA

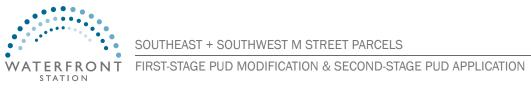




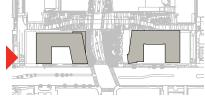
WEST BLDG (425) - FACADE DETAIL I - SERVICE ALLEY

1/8" = 1'-0"





1/8" = 1'-0"

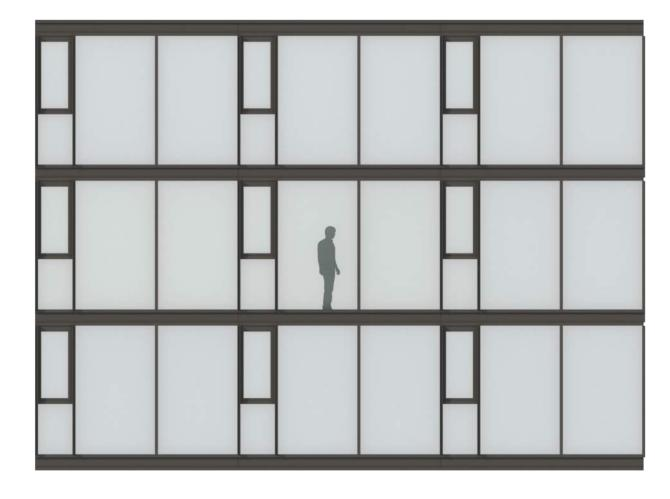




6. WATER TABLE - GRANITE STONE








SECTION ELEVATION







SECTION ELEVATION







SECTION ELEVATION



375 & 425 M STREET SW